



Green Farms to Green Ports

08 October 2024

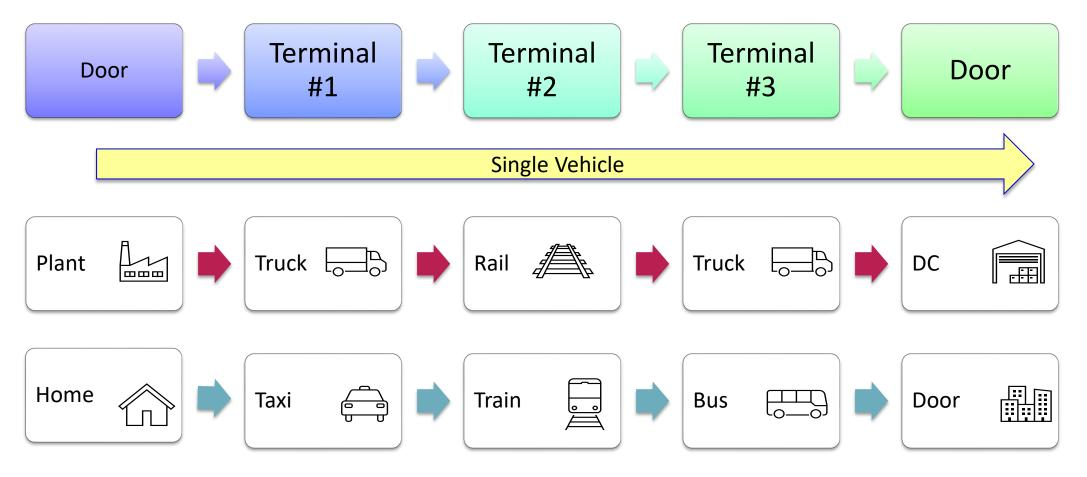
Spokane, WA

Beth Swanson



The Intermodal Network

- The topology is always identical for passenger or freight transportation
 - Intermodal vs. single vehicle





New Intermodal Terminal Model



• A new model (1 out of 17 regional ramps)

- Up and running today!
- Unique product and geographic portfolio
- Private sector solution over \$50 million infrastructure investment
- Connection to all NWSPA marine terminals
- Premium domestic service to/from Chicago
- Grain transload addressable market extends to Great Lakes

1 X	Ramp	Miles from Wallula	Service and Equipment	
1 2	Wallula	0	East & West	Domestic & ISO
2	Spokane	148	East	Domestic
	Portland (2)	210	East	Domestic
-C lle	Nyssa $arnothing$	232	West	Domestic
	Seattle (2)	241	East	Domestic & ISO
1	NWSPA On-Dock (5)	247±	East	ISO
7	Tacoma (3)	254	East	Domestic & ISO
	Millersburg ⊗	273	West	ISO
5	Pocatello	510	West	ISO





Emmet

Tri-Cities Intermodal Has a Strong Foundation



Rubik's cube of multiple stakeholder alignment solved



Initial construction complete. 3x expansion roadmap



Unique and strategic relationship with Union Pacific Railroad is platform for further initiatives.



Inland port may be the most immediate – and important -important tool available to NWSPA for growth.



Truck-to-rail diversion allows truckers to be more efficient



Agriculture products can connect to both ports and domestic markets.



Tri-Cities poised to replicate global distribution hub status achieved by Inland Empire and Savannah.



Port of Walla Walla supports project as strategic growth engine for eastern Washington.



Commercial Progress Has Been Significant



Number of participating ocean carriers continues to grow



Facility also handling domestic intermodal to/from Chicago (& beyond).



Public sector recognizes widespread benefits of facility.



DCLI chassis pool in place



Ability to stack and store containers is significant attraction.



Positioned to become preeminent containerized grain export node in western US.



Grain export will lead to strategic ocean carrier partnerships.

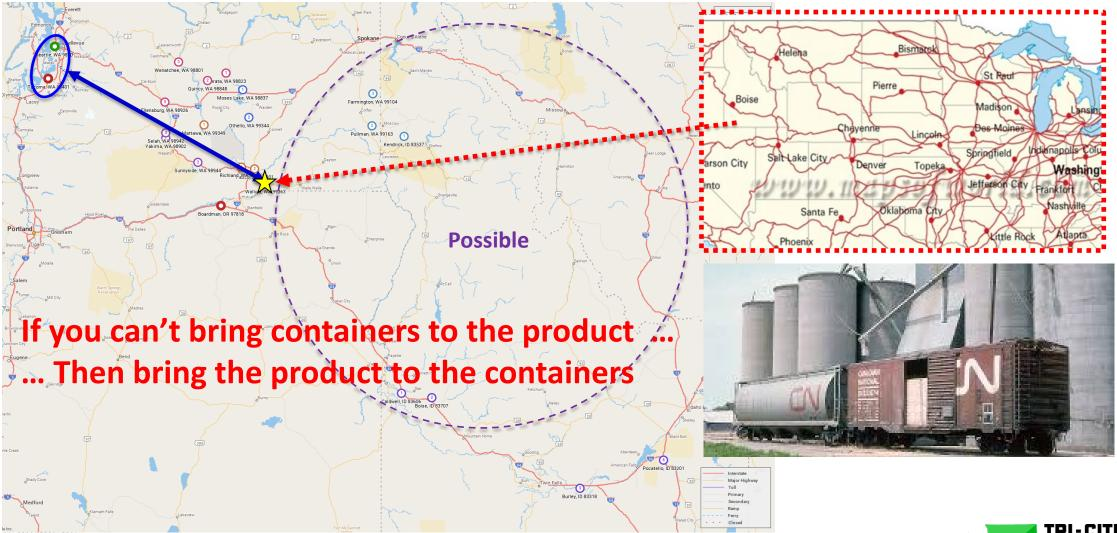


Short line switching provider also provides market access to bulk commodities.



Grain by Container

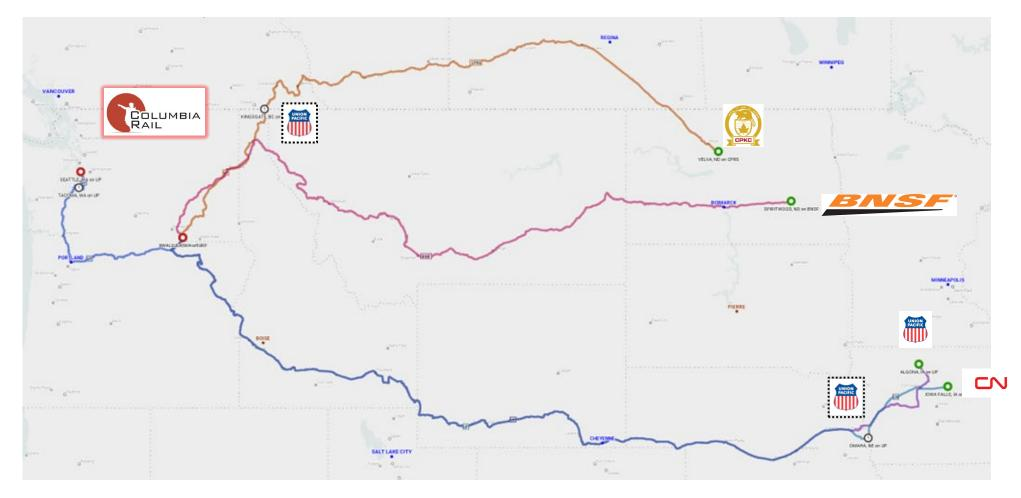
• Tri-Cities is optimally situated to full the growing void in this market





Export Grain Growth Path

• Columbia Rail as "final mile" of carload service





Truck Emissions are Problematic

Although GHG reduction has made progress throughout the Washington state maritime system truck emissions persist as an environmental challenge 100% 1.25 17% 24% 26% CO₂ Maritime-Related Emissions (2005 =1.00) 050 520 520 520 6% 75% 6% 9% 5% 7% 8% THE NORTHWEST New Report shows Maritime-Related Air 50% **Emissions Continue to Decrease in the Puget Sound Region** 67% 62% 61% June 6, 2024 25% 0% 0.00 2005 2016 2021 Ocean-Going Cargo-handling Locomotives Heavy-duty □ Ocean-Going Vessels Vessels Equipment vehicles Locomotives □ Cargo-handling Equipment □ Heavy-duty vehicles 2005 2016 2021

Source: 2021 Puget Sound Maritime Emissions Inventory

Table ES.4: 2021, 2016 and 2005 Total Study Area Maritime-related Emissions by Source Category, tpy

